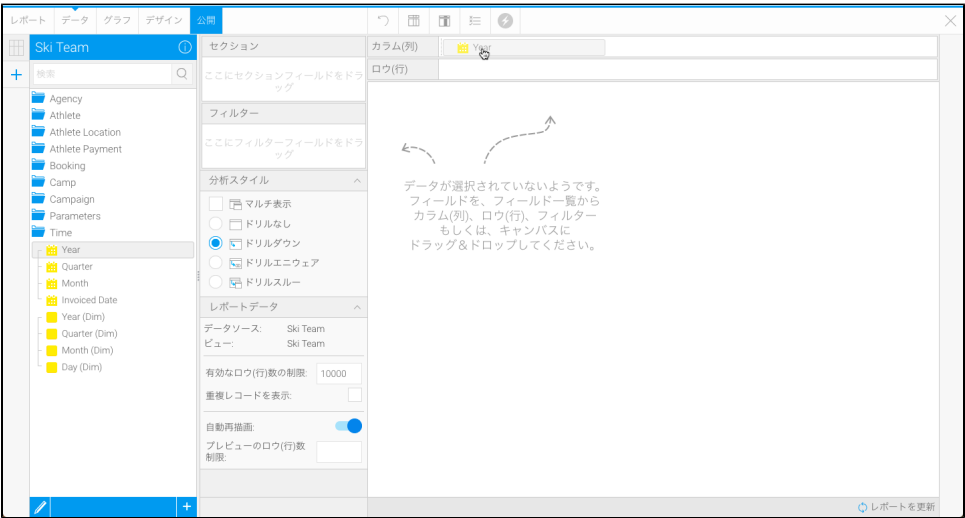








-
-
-
-
-
-
-
-

1.
 - a.
 - b.
2. **CtrlCommandShift**
- 3.



4.

		
		
		SAP BW BEx
		
		
		

Yellowfin



レポートに以下のフィールドを
含める必要があります：
- Demographic

Ok



以下のフィールドをレポートに
含めることを提案します：
- Gender

Ok

キャンセル

1.

カラム(列)	Year	Sum Invoiced Amo...	Sum Cost of Camp	Sum Cost of Camp
Row (行)				
Year	Sum Invoiced Amount	Sum Cost of Camp	Sum Cost of Camp	
2010	\$17,633,473	\$1,418,315	\$1,418,315	
2011	\$8,611,470	\$1,026,500	\$1,026,500	
2012	\$11,012,244	\$3,751,605	\$3,751,605	
2013	\$81,690,100	\$4,671,998	\$4,671,998	
2014	\$158,353,519	\$6,626,656	\$6,626,656	
2015	\$152,912,577	\$7,951,959	\$7,951,959	
2016	\$28,207,858	\$5,873,949	\$5,873,949	
2017	\$12,522,605	\$375,591	\$375,591	

2.

カラム(列)	Year	Sum Invoiced Amo...	Sum Cost of Camp	Sum Cost of Camp
Row (行)				

2

1.

カラム(列)	Year	Sum Invoiced Amo...	Sum Cost of Camp
Row (行)			

2.

Year	Sum Invoiced Amount	Sum Cost of Camp
2009	\$17,633,473	\$1,418,315
Sum Cost of Camp	\$8,611,470	\$1,026,500
2011	\$11,012,244	\$3,751,605
2012	\$81,690,100	\$4,671,998
2013	\$158,353,519	\$6,626,656
2014	\$152,912,577	\$7,951,959
2015	\$28,207,858	\$5,873,949
2016	\$12,522,605	\$375,591