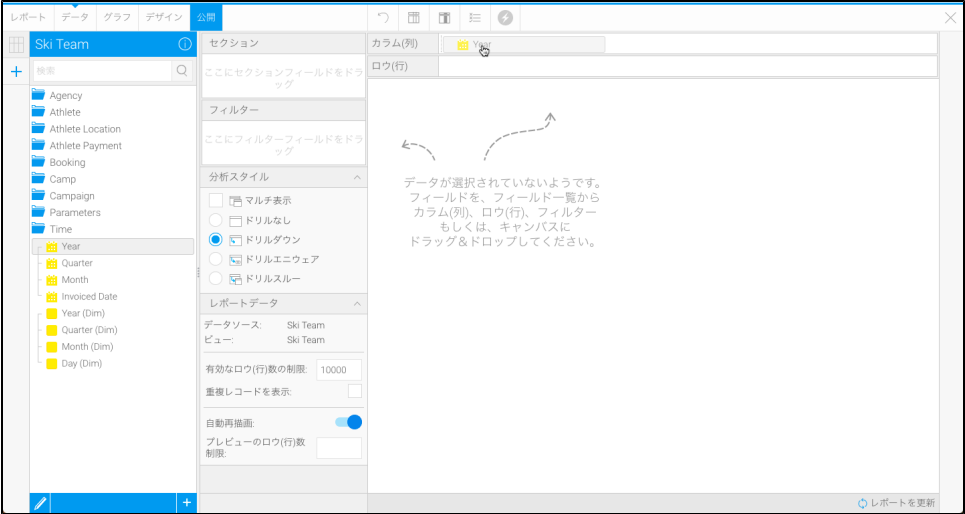









-
-
-
-
-
-
-
-

1.
 - a.
 - b.
2. CtrlCommandShift
3. #



- 4.

		
		
		
	SAP BW BEx	
		
		
		

3

|

Yellowfin



レポートに以下のフィールドを
含める必要があります：
- Demographic

Ok



以下のフィールドをレポートに
含めることを提案します：
- Gender

Ok

キャンセル

2

1.

カラム(列)		Year		Sum Invoiced Amo...		Sum Cost of Camp		Sum Cost of Camp	
ロウ(行)									
Year	Sum Invoiced Amount	Sum Cost of Camp	Sum Cost of Camp	Sum Cost of Camp					
2010	\$17,633,473	\$1,418,315	\$1,418,315	\$1,418,315	Sum Cost of Camp				
2011	\$8,611,470	\$1,026,500	\$1,026,500	\$1,026,500	Σ 集約				
2012	\$11,012,244	\$3,751,605	\$3,751,605	\$3,751,605	並べかえ				
2013	\$81,690,100	\$4,671,998	\$4,671,998	\$4,671,998	書式				
2014	\$158,353,519	\$6,626,656	\$6,626,656	\$6,626,656	高度な関数				
2015	\$152,912,577	\$7,951,959	\$7,951,959	\$7,951,959	グループデータ				
2016	\$28,207,858	\$5,873,949	\$5,873,949	\$5,873,949	合計				
2017	\$12,522,605	\$375,591	\$375,591	\$375,591	フィルターに追加				
					フィールドを非表示化				
					削除				

2.

カラム(列)				Year				Sum Invoiced Amo...				Sum Cost of Camp				Sum Cost of Camp			
Row (行)																			

2

1.

カラム(列)				Year				Sum Invoiced Amo...				Sum Cost of Camp			
Row (行)															

2.

Year	Sum Invoiced Amount	Sum Cost of Camp
2009	\$17,633,473	\$1,418,315
Sum Cost of Camp	\$8,611,470	\$1,026,500
2011	\$11,012,244	\$3,751,605
2012	\$81,690,100	\$4,671,998
2013	\$158,353,519	\$6,626,656
2014	\$152,912,577	\$7,951,959
2015	\$28,207,858	\$5,873,949
2016	\$12,522,605	\$375,591