

-

- - 
  -
- 
- 
- - 
  - 
  - 
  - 
  - 
  -
- - 
  -
- 
- 

2

20142013Year = 2014Year = 2013

- 1. Athlete Country
- 2. Sum Invoiced Amount
- 3. Year = 2014

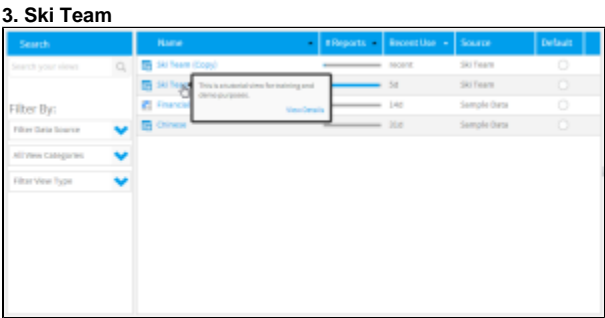
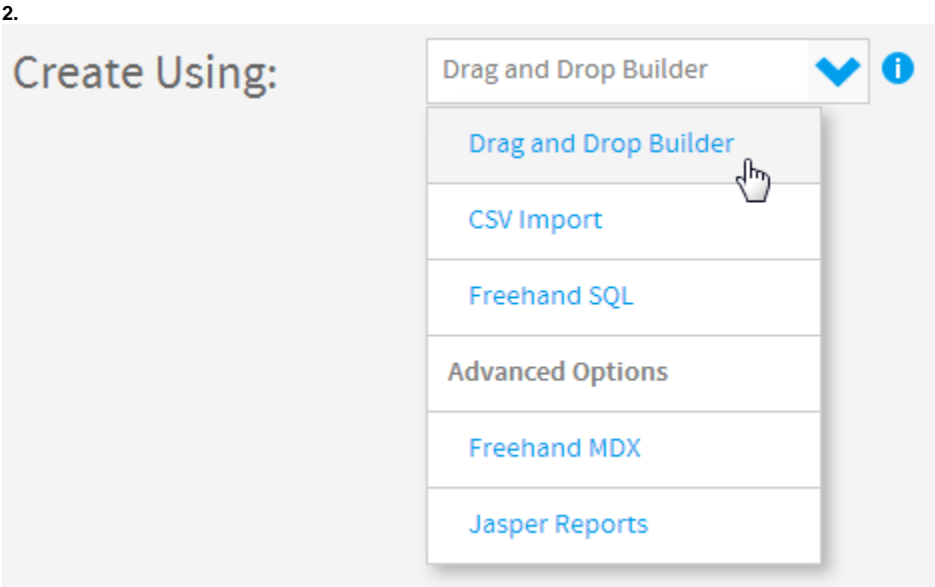
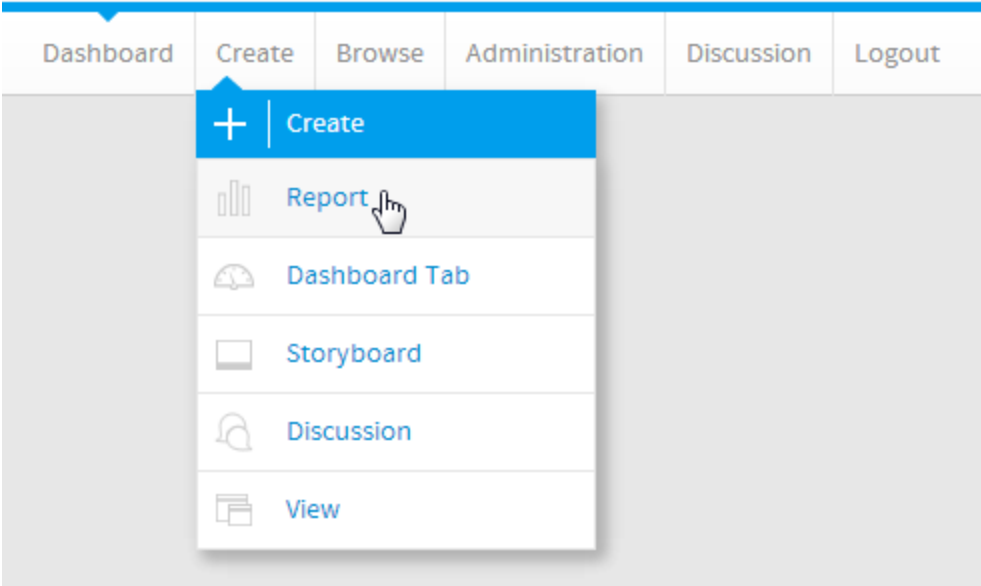
Country20142013

2014Country2014CountryInvoiced Amount

- 1. Athlete Country
- 2. Sum Invoiced Amount
- 3. Year = 2013

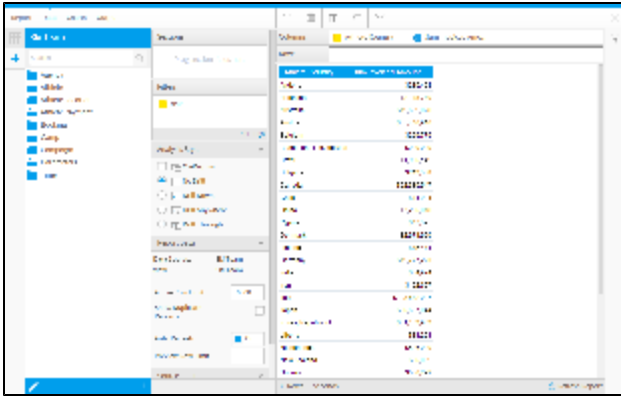
Athlete CountryYear = 2013Sum Invoiced Amount

1.



4.  Athelte Country Amount  Invoiced

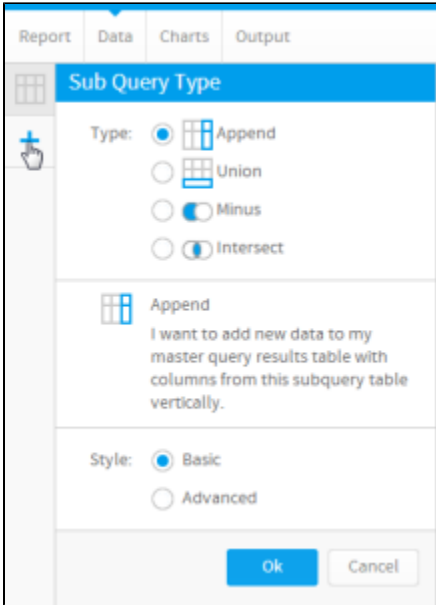
5.  Year



6. +

7.

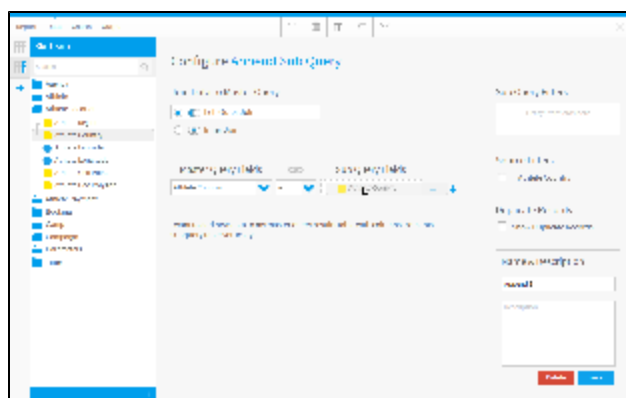
8. OK



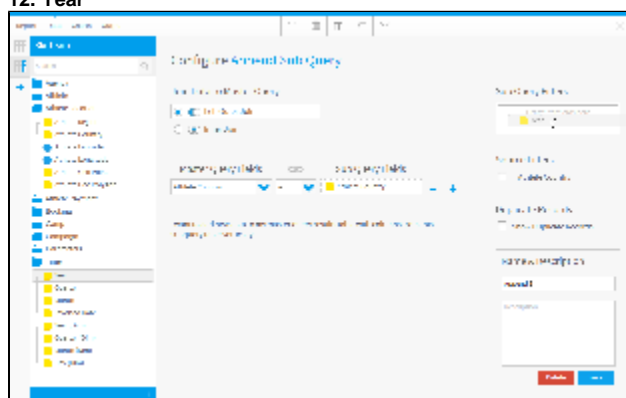
9.

10. Athlete Country

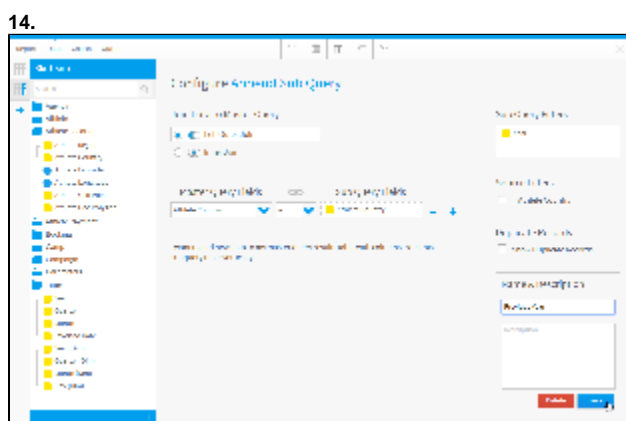
11. Athlete Country\*



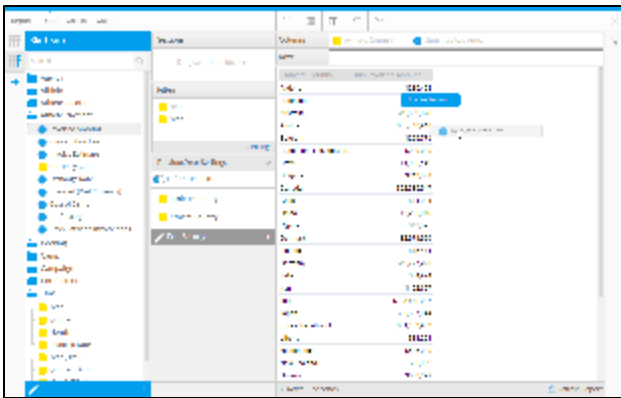
12. Year



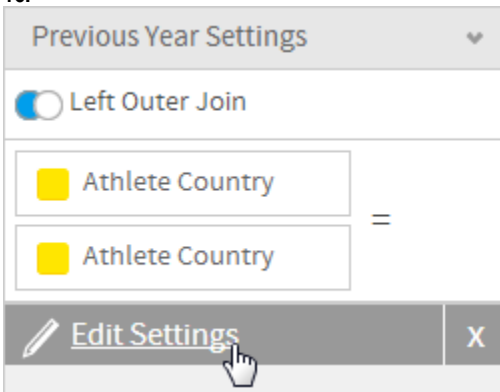
13. Previous Year



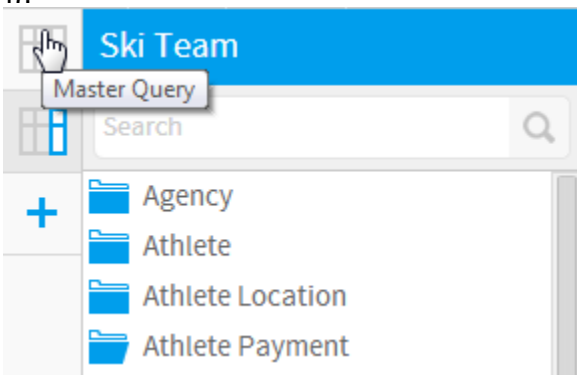
15. ● Invoiced Amount



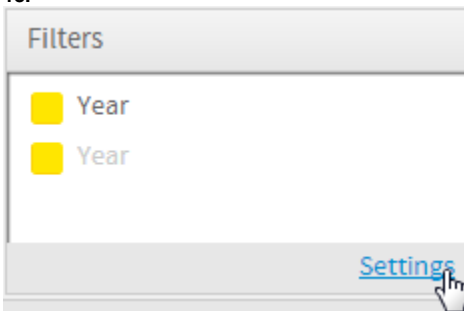
16.



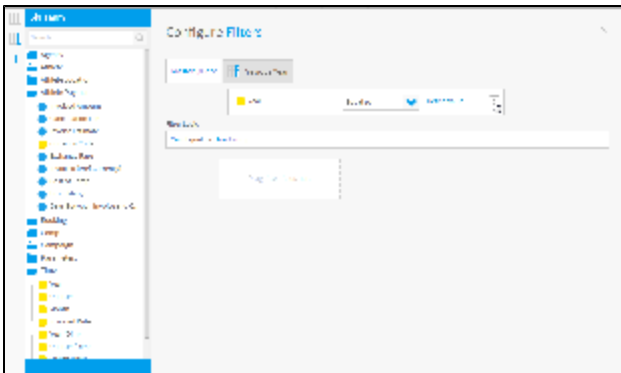
17.



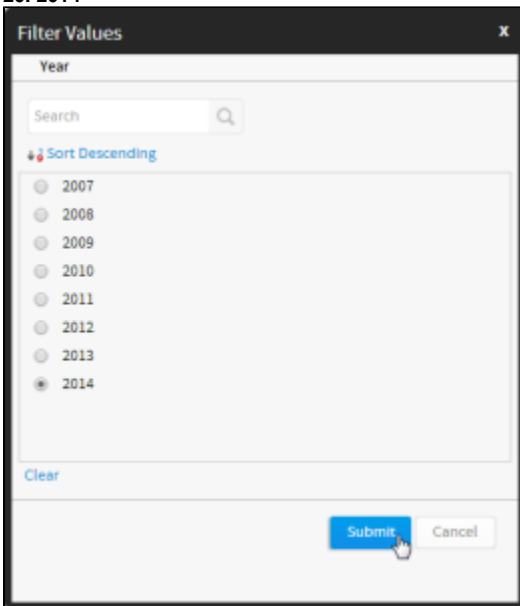
18.



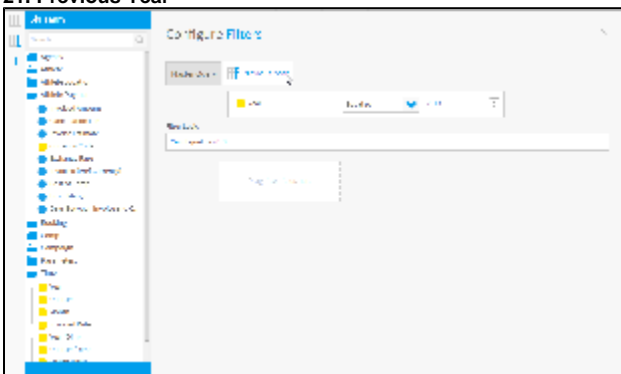
19. Year = 2014



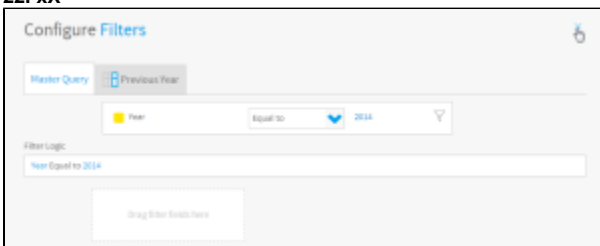
20. 2014



21. Previous Year



22. xX



### 23. Sum Invoiced Amount

Athlete Country	Sum Invoiced Amount	Sum Invoiced Amount
Austria	\$8,750	
Canada	\$3,540	
Italy	\$8,750	
Japan	\$8,750	
Norway	\$8,750	
Spain	\$8,750	
United States	\$11,250	

### 24. Invoiced 2014

**Report Fields**  
Columns  
Athlete Country  
**Sum Invoiced Amount**  
Sum Invoiced Amount

**Column Formatting - Sum Invoiced Amount**  
Display  
Display: Define the title of the column.  
Invoiced 2014  
Format  
Display the value as a decimal.  
Numeric  
Decimal Places  
Define the number of decimal places to be displayed.  
0

### 25. Sum Invoiced Amount

### 26. Invoiced 2013

**Report Fields**  
Columns  
Athlete Country  
Invoiced 2013  
**Sum Invoiced Amount**  
Sum Invoiced Amount

**Column Formatting - Sum Invoiced Amount**  
Display  
Display: Define the title of the column.  
Invoiced 2013  
Format  
Display the value as a decimal.  
Numeric  
Decimal Places  
Define the number of decimal places to be displayed.  
0

### 27. >

Report Data Charts Output

Save  
Save As  
Undo Changes  
Delete

### 28. Append Sub Query Tutorial

29. This report was written using the Sub Query Tutorial

30. Tutorial

31. Training

32.

Report Data Charts Output

Report Settings

Append Sub Query Tutorial

This report was written using the Sub Query Tutorial.

Tutorial Training

+ Add tags

Report Access

All users with Category access will be able to view this report.

Public Private

Display

Refresh

Distribution Security

Activate Draft Cancel

33.

## Append Sub Query Tutorial

This report was written using the Sub Query Tutorial.

Athlete Country	Invoiced 2014	Invoiced 2013
Austria	\$85,702	\$1,728,832
Canada	\$3,540,047	\$6,280,807
Italy	\$8,753,660	\$6,470,020
Japan	\$9,144	\$1,498,443
Norway	\$9,378	\$5,569
Spain	\$9,378	\$104,206
United States	\$115,297	\$7,120,015