

- ☐ ☐ ☒ ☐ ☐

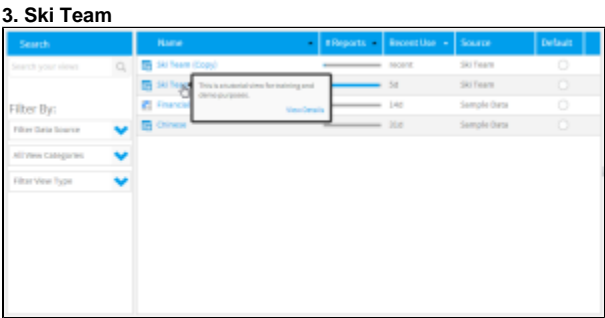
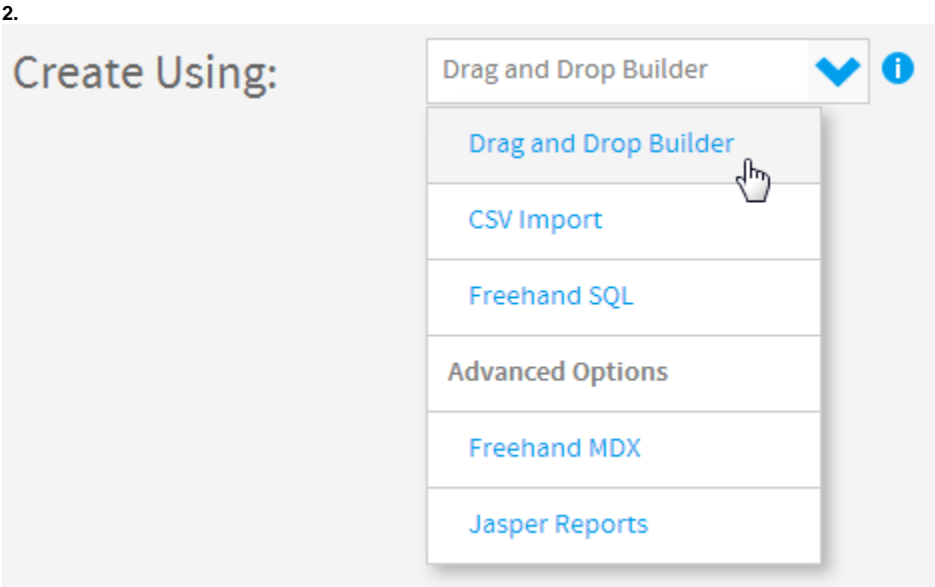
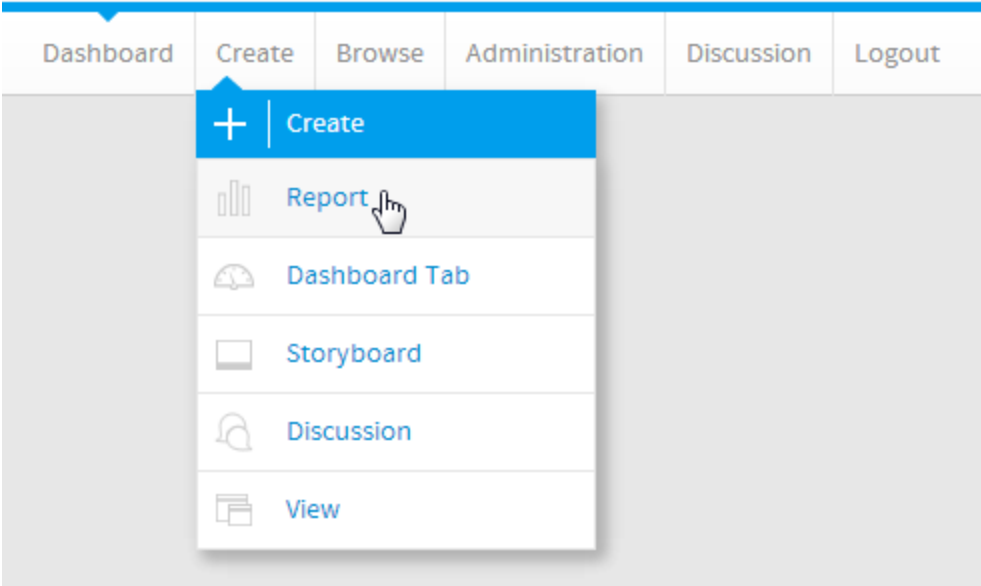
snowtranscreen / mario

20142013Year = 2014Year = 2013

- Country20142013

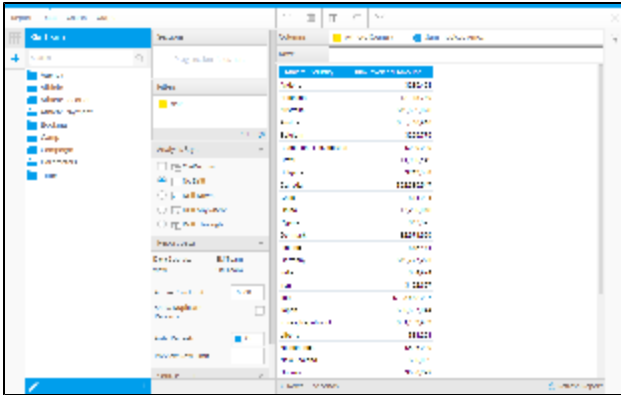
1. Athlete Country
2. Sum Invoiced Amount
3. Year = 2013

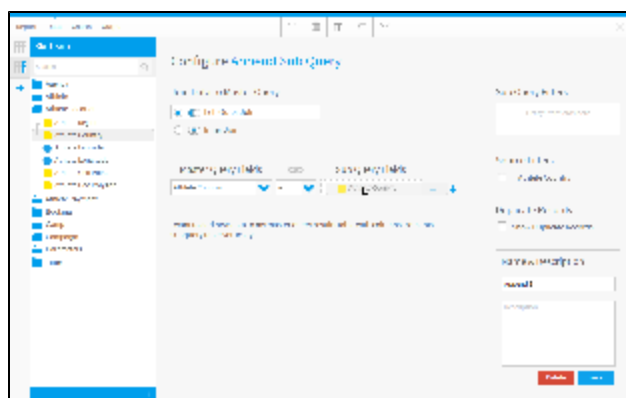
1.



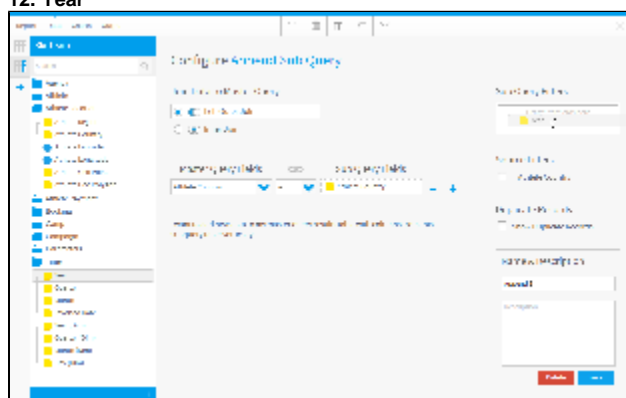
4.  Athlete Country  Invoiced Amount

5.  Year

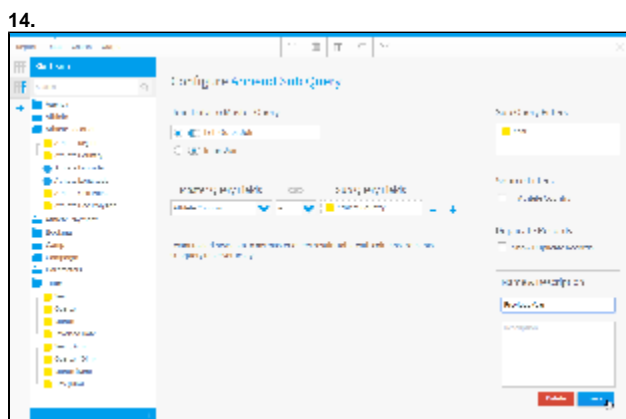




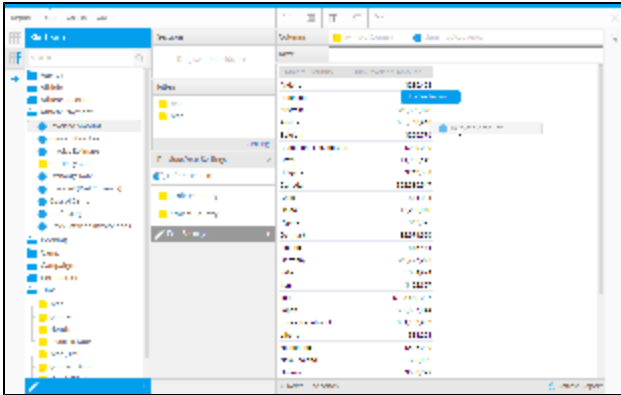
12. Year



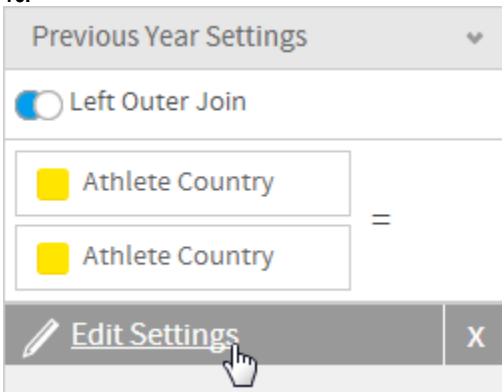
13. Previous Year



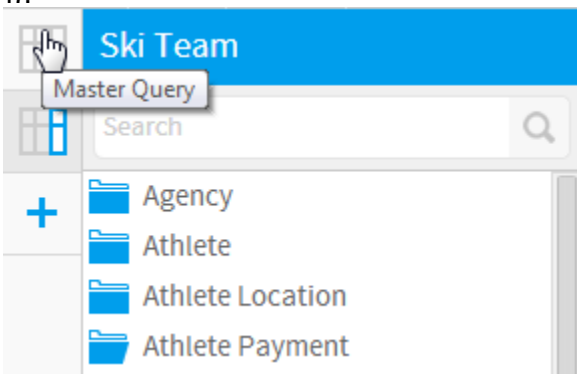
15. ● Invoiced Amount



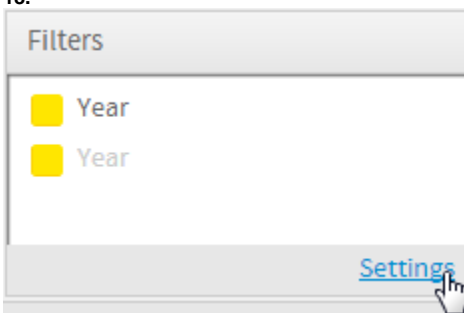
16.



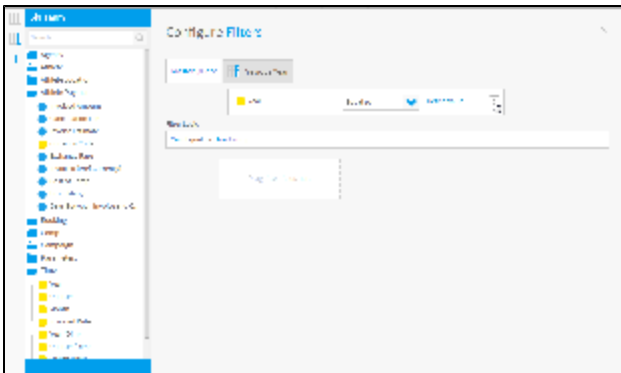
17.



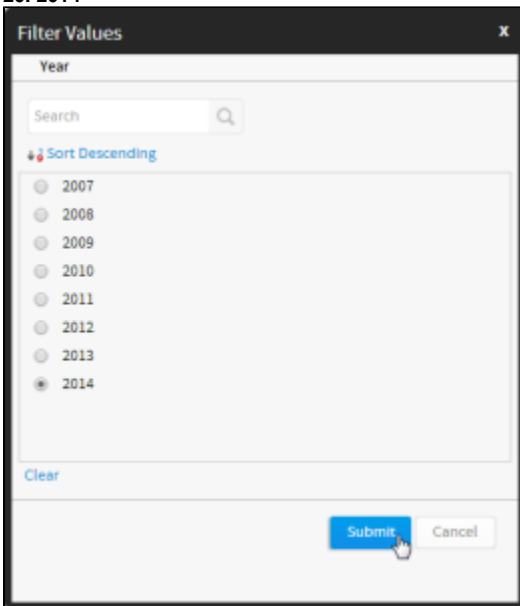
18.



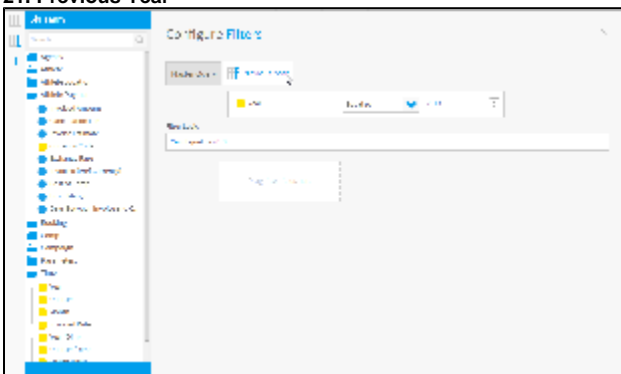
19. Year =2014



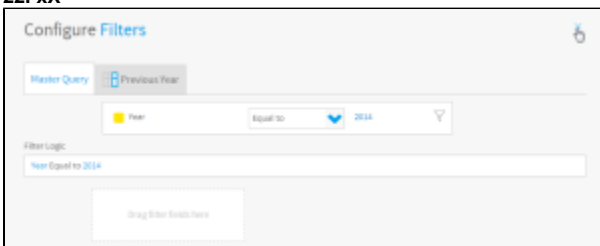
20. 2014



21. Previous Year



22. xX



23. Sum Invoiced Amount

Athlete Country	Sum Invoiced Amount	Sum Invoiced Amount
Austria	\$8,750	
Canada	\$3,540	
Italy	\$8,750	
Japan	\$8,750	
Norway	\$8,750	
Spain	\$8,750	
United States	\$11,250	

24. Invoiced 2014

Report Fields

Columns

Athlete Country

Sum Invoiced Amount

Column Formatting - Sum Invoiced Amount

Display

Display: Define the title of the column. Invoiced 2014

Format: Define the value as a decimal. Numeric

Decimal Places: Define the number of decimal places to be displayed. 0

25. Sum Invoiced Amount

26. Invoiced 2013

Report Fields

Columns

Athlete Country

Invoiced 2013

Sum Invoiced Amount

Column Formatting - Sum Invoiced Amount

Display

Display: Define the title of the column. Invoiced 2013

Format: Define the value as a decimal. Numeric

Decimal Places: Define the number of decimal places to be displayed. 0

27. >

Report Data Charts Output

Save

Save As

Undo Changes

Delete

28. Append Sub Query Tutorial

29. This report was written using the Sub Query Tutorial

30.

31.

32.

Report Data Charts Output

Report Settings

Append Sub Query Tutorial

This report was written using the Sub Query Tutorial.

Tutorial Training

+ Add tags

Report Access Public Private

All users with Category access will be able to view this report.

Display

Refresh

Distribution Security

Activate Draft Cancel

33.

Append Sub Query Tutorial

This report was written using the Sub Query Tutorial.

Athlete Country	Invoiced 2014	Invoiced 2013
Austria	\$85,702	\$1,728,832
Canada	\$3,540,047	\$6,280,807
Italy	\$8,753,660	\$6,470,020
Japan	\$9,144	\$1,498,443
Norway	\$9,378	\$5,569
Spain	\$9,378	\$104,206
United States	\$115,297	\$7,120,015